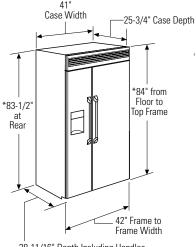
ZISP420DTSS

GE Monogram® 42" Built-In Professional Side-by-Side Refrigerator with Dispenser and Water Filter

Dimensions and Installation Information (in inches)

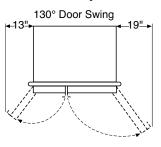


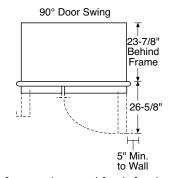
* Shipping height. The refrigerator can be adjusted to fit into a cutout that is 83-1/2" min. to 84-1/2" max. height. Note that the top case trim at the front is 1/2" higher and will overlap upper cabinetry or soffit. Use leveling legs and wheels for a maximum 1" height adjustment.

28-11/16" Depth Including Handles

Product Clearances

These refrigerators are equipped with a 2 position door stop. The factory set 130° door swing can be adjusted to 90° if clearance to adjacent cabinets or walls is restricted.





Allow minimum clearances for freezer door and fresh food door for a full 130° door swing and to allow for pan removal.

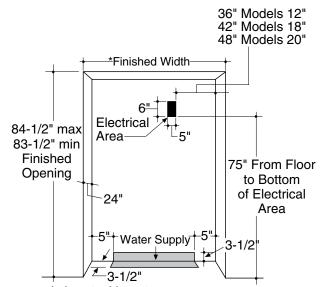
5" minimum clearance is required when door swing is adjusted to 90°. If the 90° door stop position is used, pan access is maintained, but pan removal is restricted.

Installation Information: Before installing, consult installation instructions packed with product, or online at Monogram.com, for current dimensional data.

For answers to your Monogram,® GE Profile™ or GE® appliance questions, visit our website at ge.com or call GE Answer Center® service, 800.626.2000.



The Installation Space



Water and electrical locations

The opening must be prepared with the electrical and water supply located as shown.

The cutout depth must be 24".

The refrigerator will project forward, slightly beyond adjacent cabinetry, depending on your installation.

The cutout depth beneath a soffit:

When installed beneath a soffit, the soffit cannot exceed the 24" installation depth shown. The top case trim overlaps the bottom of the soffit.

Frameless cabinets:

The case trim overlaps cabinets at the top and sides. Therefore, frameless cabinets may require filler strips to prevent interference with cabinet door swing. The opening must allow for filler strips.

Additional Specifications

• A 115 volt 60Hz., 15 or 20 amp power supply is required. An individual properly grounded branch circuit or circuit breaker is recommended. Install a properly grounded 3prong electrical receptacle recessed into the back wall. Electrical must be located on rear wall as shown.

Note: GFI (ground fault interrupter) is not recommended.

• Water line can enter the opening through the floor or back wall. The water line should be 1/4" O.D. copper tubing or GE SmartConnect™ kit between the cold water line and water connection location, long enough to extend to the front of the refrigerator. Installation of an easily accessible shut off valve in the water line is recommended.





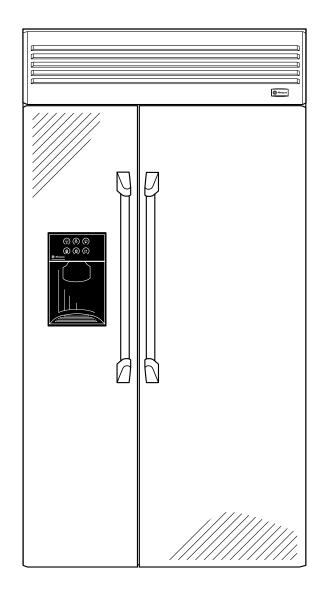
As an ENERGY STAR® partner, GE has determined that this product meets the ENERGY STAR guidelines for energy efficiency

ZISP420DTSS

GE Monogram[®] 42" Built-In Professional Side-by-Side Refrigerator with Dispenser and Water Filter

Features and Benefits

- Professional Styling Offers a stainless steel professional appearance with Pro handles and chamfered edges
- Direct Airflow Delivers cool air straight from the overhead evaporator to freezer and fresh food compartments, allowing independent airflow for each food zone without any direct air exchange
- Spacious Interior Designed with an overhead evaporator, Monogram side-by-side refrigerators are among the largest-capacity built-in refrigerators available
- ENERGY STAR® Qualification As an ENERGY STAR partner, GE has determined that all Monogram side-byside refrigerators meet the ENERGY STAR guidelines for energy efficiency
- Dispenser with Proximity Sensor Designed to accommodate glassware of all sizes, from pitchers to tumblers; control graphics light up as you approach and automatically switch off when you walk away
- Climate Control Drawer with Express Chill, Express Thaw and Select Temp – Chills in minutes, thaws in hours and helps keep foods fresh longer
- Sealed Dairy/Vegetable Pans Provide an easy storage environment for fruits and vegetables
- Gallon Door Storage Makes room for gallon-size containers
- Sabbath Mode Capability Allows interaction with the refrigerator during the Sabbath (kit sold separately)
- Model ZISP420DTSS Stainless steel wrapped doors



For answers to your Monogram,® GE Profile™ or GE® appliance questions, visit our website at ge.com or call GE Answer Center® service, 800.626.2000.





